

NEW PRODUCT UPDATE:

6" Radius Corners for Narrow Single Face Body

Part Number 4465 4475

Part

Narrow Single Face Body

1-1/2" Retainer

1-1/2" Radius Corners are for use with the 1-1/2" Retainers only (Part #2055).

Body and retainers are cast aluminum. The cast radius corner body and cast retainer are ground smooth and milled to fit the extrusion profiles. Some surface preparation may be necessary.

Narrow Single Face Body

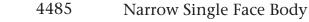
Dual Frame w/ 2-1/4" Dual Frame Cover

Dual Frame Radius Corners are for use with either 2-1/4" Retainer (Part #2045) or Dual Frame

with 2-1/4" Dual Frame Cover (Part #'s 2065 and 2075).

The cast radius corner body is ground smooth and milled to fit the extrusion profile. Some surface

preparation may be necessary. **Not ready for paint.**2-1/4" Dual Frame Covers are injection molded Polycarbonate, pre-primed and ready for paint/top coating.



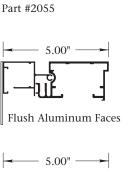
Tension Frame w/ Bleed Tension Frame Cover

Tension Frame Radius Corners are for use with the Bleed Tension Frame & Bleed Cover only (Part #'s 2085 and 2095).

The cast radius corner body is ground smooth and milled to fit the extrusion profile. Some surface preparation may be necessary. **Not ready for paint.**Bleed Tension Frame Covers are injection molded Polycarbonate, pre-primed and ready for paint/top

Shown with 1-1/2" Retainer Part # 2055

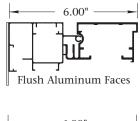
Retainer / Face Options

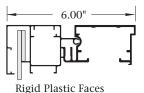


1-1/2" Retainer

Rigid Plastic Faces

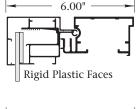


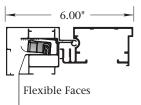




Dual Frame

w/ 2-1/4" Dual Frame Cover Part #'s 2065 and 2075





Tension Frame w/ Bleed Cover Part #'s 2085 and 2095

